Sump Pump Program Public Informational Meeting



September 30, 2020 10:00 AM Zoom Broadcast Meeting ID: 826 4463 8862 Passcode: 449390 September 30, 2020 6:30 PM Zoom Broadcast Meeting ID: 881 9879 6688 Passcode: 145971 October 1, 2020 7:00 PM Kasson Mantorville High School Performing Arts Center

Brandon Theobald, P.E. – City Engineer Bryan Kaemingk, P.E. – Project Manager

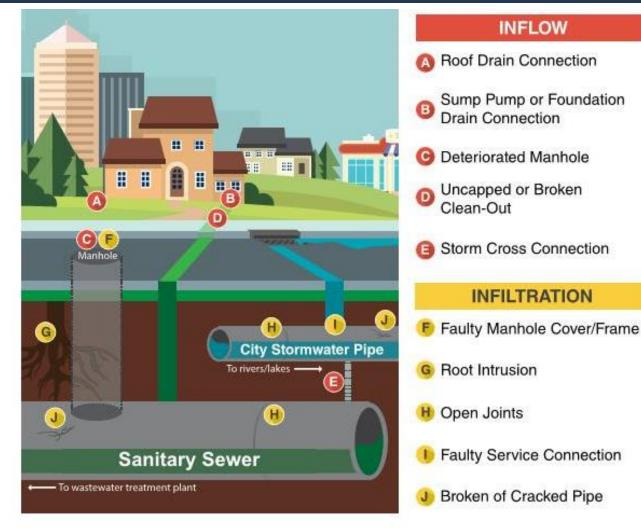


Meeting Objectives

- What is Infiltration and Inflow?
- Why are we doing this program?
- Discuss program approach and details
- Frequently asked questions

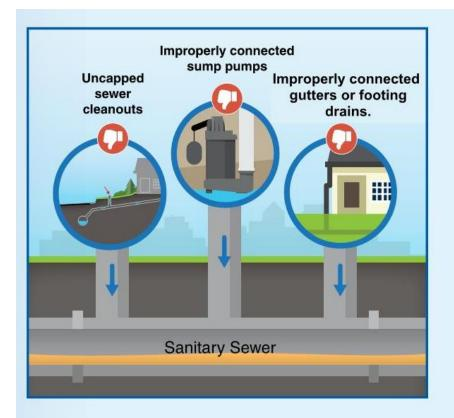


What is I/I? Inflow and Infiltration

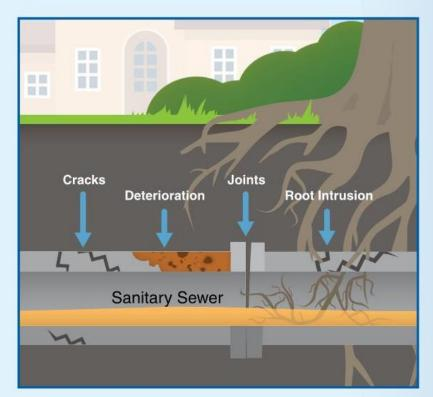




Some Sources of I/I



Inflow is clear water that quickly enters the wastewater system after rainfall events from sources such as sewer cleanouts, sump pumps, gutters, building foundation drains, and broken maintenance hole covers.

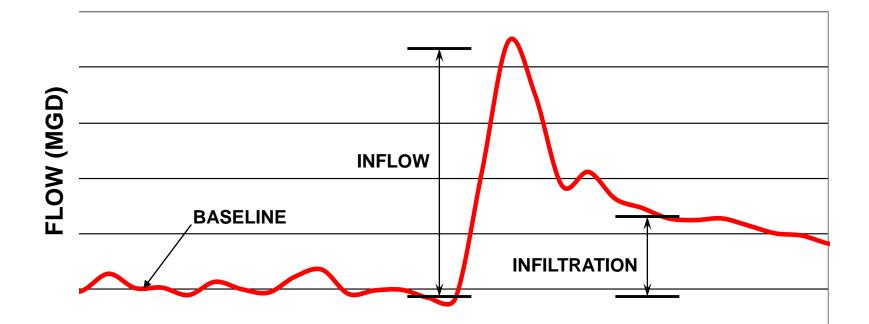


Infiltration is clear water that gradually enters the wastewater system below ground through cracks and openings in sewer service lines and joints, and public sewer mains and deteriorated maintenance holes.

I/I in Kasson

Kasson System Description: Average Dry Weather (ADW) flow (MGD): 0.67 Average Wet Weather (AWW) flow (MGD): 0.97 Peak Instantaneous Wet Weather (PIWW) flow (MGD): 6.8 10 X average






Consequences of Excessive I/I

Low customer satisfaction Costs greater than needed Potential health risks Property damage Regulatory actions

I/I's Effects on Kasson

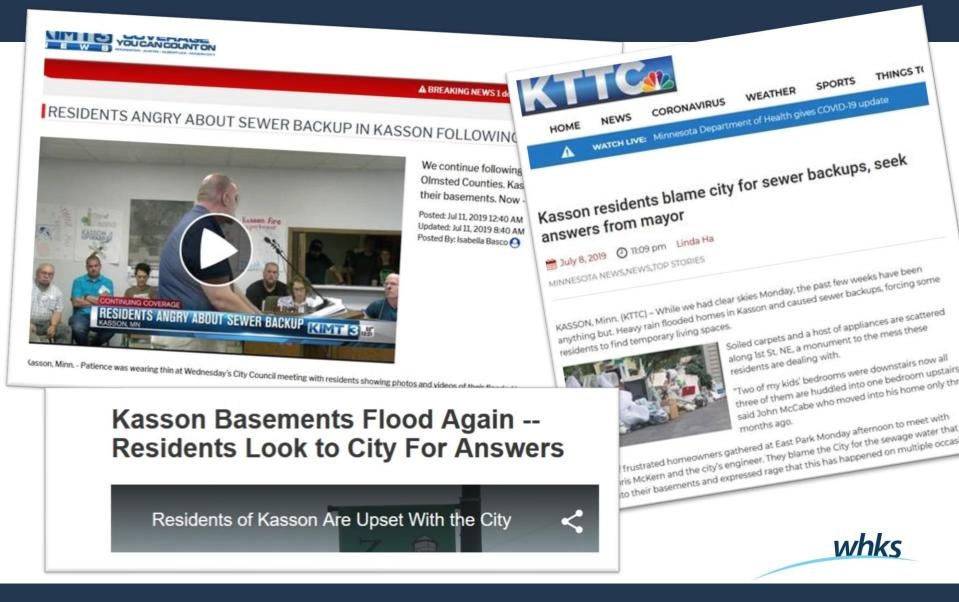


- •Sanitary Sewer Backups into Homes
- •Sanitary Sewer Overflows into Waterways
- •Sewer Infrastructure Size Increase
- •Wastewater Treatment Plant Upgrades

whks

Sewer Rate Increases

Why are we doing this program?



Why a Sump Pump Program?

- A few sump pumps can make a big difference
 - Typical sump pump 20-100 gpm a piece
 - Typical 8" sewer capacity 350 gpm.
 - As few as FOUR pumps can take up the pipe capacity and cause a backup in the neighborhood.



- 20-100 gpm (Sump # 4)
- 20-100 gpm (Sump # 3)
- 20-100 gpm (Sump # 2)
- 20-100 gpm (Sump # 1)



Sump Pump and Lateral Program Approach

- Ordinance Modification
- Public Info
- Public Meetings
- Scheduling
- Inspections



Key Aspects to Ordinance Revision

Chapter 53 of Kasson Code of Ordinances prohibits clear water connections.

- Sump pumps, beaver drains, footing drains, etc are prohibited from discharging to sanitary sewer
- Rigid discharge piping, no valves or flex hose
- Sump pits must have pumps
- City, City's representative, or private plumber inspects
- Timeline
 - 90 days to inspect
 - 90 days to correct sump pump deficiencies
 - 365 days to correct lateral deficiencies
- City can issue \$100/month surcharge for violations or no inspection
- Petition and Waiver Program for Financing

Public Info

City of Kasson Sump & Lateral Inspection		Information available in print
home program information FAQs notices inspection map contact	schedule inspection	 and on the web at www.KassonSump.com
SUMP PUMP & LATERAL INSPECTION PROGRAM		City of Kasson Social Media
Updated 2/10/20		
Received a Letter? Click Here to Schedule an Inspection	** NEWS ** A Public Informational	

A successful program benefits the City by •reducing backups, •protecting health, and •Controlling costs



Invitation to attend public info meeting and schedule inspection



- TO: JOHN DOE Inspection for building at 1234 SAMPLE ST NW Login: SAMPLE Password (case sensitive): SAMPLE
 - Password (case sensitive): SAMPLE
- RE: City Wide Sump Pump and Lateral Inspection Program -MEETING AND INSPECTION INVITE

The City of Kasson's Chapter 53 of the Code of Ordinances prohibits the discharge of clear water into the sanitary sewer system. Clear water from any roof, surface, ground, sump pump, footing drain, swimming pool, seepage collection system "(beaver system"), or other natural precipitation is prohibited from discharging or draining into the sanitary sewer.

The City will be conducting mandatory sump pump and lateral inspections to verify that sump pur roof drains, footing drains, and other clear water sources are not connected to the sanitary set All inspections will likely take place in 2020 to 2022. The engineering firm, WHKS & consist of that this program and will serve as Project consultant.

Property Owners Must Schedule a Mandatory Sump Pun

Per ordinance, within 90 days you must schedule an inspection avoid s on your sewer bill. For fairness to all residents, inspection uildin is mandatory even if the building does not have a be ment or bou

Please visit <u>KassonSump.com</u> to schedule an instruction. Your bgin and password to schedule an appointment are printed at the top of this letter. Your can also contact WHKS & to, toll-free at (855) 440-4005 between 8am-5pm on Monday-Thut broadm-12pm on Friday, to schedule an appointment. If calling after hours please leave a messag, with your name and phone number and they will return your call the next business day. Your property is set for a **sump pump inspection** only because it was built in or after the year 2000. Typical inspections are completed in 15 minutes.

The City will host three public informational meetings to discuss the need for the program, the scheduling of inspections, proper connections, and other miscellaneous items. Meeting attendance is not required. Each meeting will have the same information, no need to attend more than one. The meetings will be:

- Wednesday, September 30, 2020 at 10:00 am Broadcast via www.zoom.us
- Meeting ID: 826 4463 8862 Passcode: 449390 | Phone Option (1.301.715.8592)
 Or visit <u>Kassonsumps.com</u> for direct link.
- Wednesday. September 30, 2020 at 6:30 pm Broadcast via www.zoom.us
- Meeting ID: 881 9879 6688 Passcode: 145971 | Phone Option (1.301.715.8592)
 Or visit <u>Kassonsumps.com</u> for direct link.
- <u>Thursday, October 1, 2020 at 7:00 pm</u> Kasson Mantorville High School Performing Arts Center. Please practice social distancing at the meeting. Masks are required. Limited capacity of 120.

Health and safety practices: (over) lic, including our city and consultant staff, seriously and will be o conform to CDC guidelines for COVID-19 (coronavirus) best

for inspection spectors each day ne end the inspection to make it contactless.

n a opproversion during inspection tance of from our inspector mask

surcharge

sewer account

ating that no one in the household has had symptoms or a to postpone the inspection if this changes.

and scheduling your inspection please visit Kassonsump.com



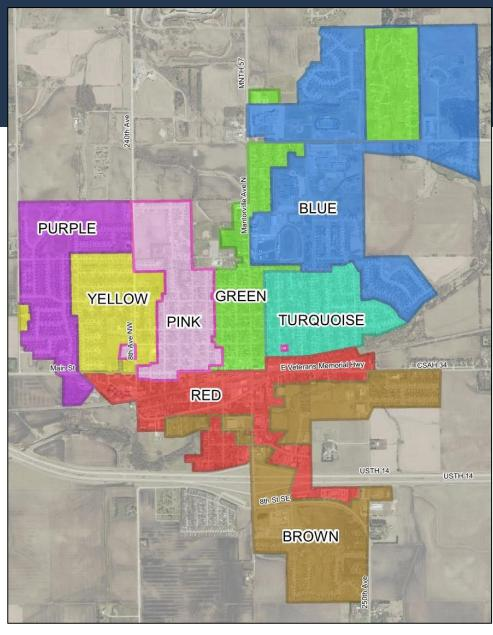
Scheduling

- All inspections are scheduled, no door-to-door inspections.
- Scheduling is fast and easy
- Schedule through website or telephone
- Residents will receive a letter when it is time for their sector to schedule inspections.



Sectors

Interactive map available at KassonSump.com







Kasson Sump & Lateral Inspection

home program information FAQs notices inspection map contact

schedule inspection

SUMP PUMP & LATERAL INSPECTION PROGRAM

Updated 2/10/20

** NEWS **

Received a Letter? Click Here to Schedule an Inspection

A Public Informational



Schedule Inspection

This building does not have an inspection scheduled.



Schedule Inspection

Select a time for an inspection of 1335456 test.



Edit Notes

Provide special instructions for inspectors or other information about your property.

When inspection is complete, comeback here for report and lateral inspection video (if applicable).

Note - Report and lateral inspection video may take up to one (1) week after inspection is completed to be uploaded.

Lateral Inspection Video





Scheduling Calendar

			1	2	3	4	April 22 Click the time below to schedule.
							7:15am - 7:30am 7:30am - 7:45am 9:15am - 9:30am 9:45am - 10:00am
5	6	7	8	9	10	11	10:30am - 10:45am 11:00am - 11:15am 11:15am - 11:30am 11:30am - 11:45am 11:45am - 12:00pm 12:00pm - 12:15pm 12:15pm - 12:30pm
12	13	14	15	16	17	18	12:45pm - 1:00pm 2:00pm - 2:15pm 2:15pm - 2:30pm 2:30pm - 2:45pm 2:45pm - 3:00pm 3:00pm - 3:15pm 3:15pm - 3:30pm
19	20	21	22	23	24	25	3:30pm - 3:45pm 3:45pm - 4:00pm 5:00pm - 5:15pm 5:15pm - 5:30pm 5:45pm - 6:00pm 6:00pm - 6:15pm

Resident Log Out & Appointment Confirmation


You are Logged Out

Yay!

You have logged out. You have an inspection appointment scheduled for 04/21/2015 8:00 AM Thank you for participating in this program.

whks

Inspector Identification



- All inspections are scheduled
- No door-to-door
- WHKS logos on
 - Badges
 - Clothing
 - Vehicles



COVID-19 Safety

- 1. Our staff will wear masks into all homes for inspection
- 2. We will take temperatures of our inspectors each day
- 3. We will eliminate the signature at the end of the inspection to make it contactless.



COVID-19 Safety (Cont.)

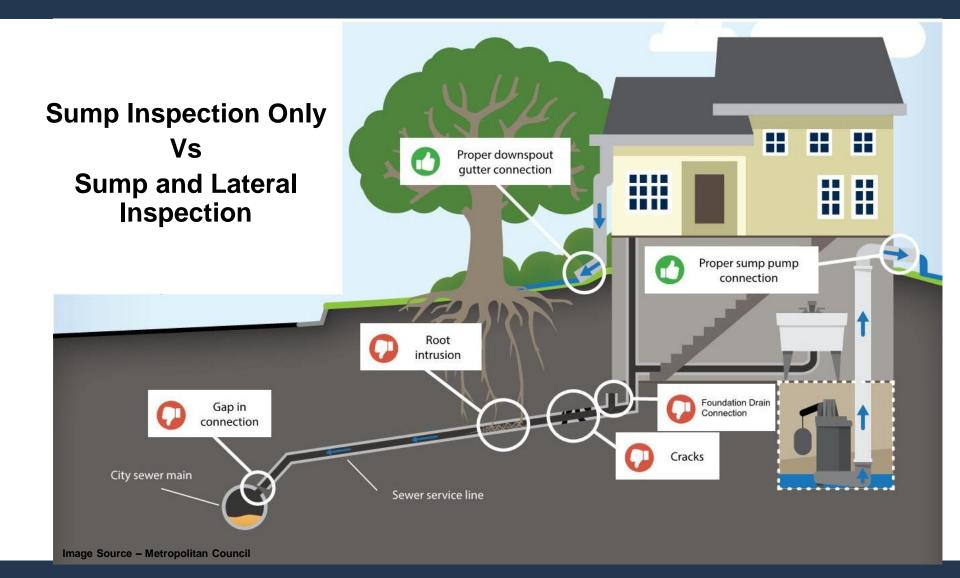
We have the following requests during the inspection:

- 1. Request no more than 1 person accompany us
- 2. Request maintaining a distance of 6' from inspector
- 3. Request the resident also wear a mask

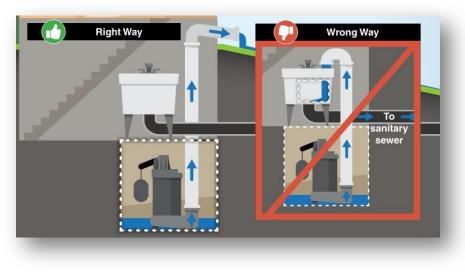
Resident scheduling an inspection are indicating that no one in the household has had symptoms or a positive COVID test, and will cancel the inspection if this changes

whks

What are we looking for?



The Sump Inspection



- Completed in 15 minutes
- Adult must be present
- Sump Inspection looks at:
 - Sump pumps
 - Beaver drains
 - Roof drains
 - Site grading
- Notice of Violation and instructional diagrams given if needed
- May Need a follow up Inspection



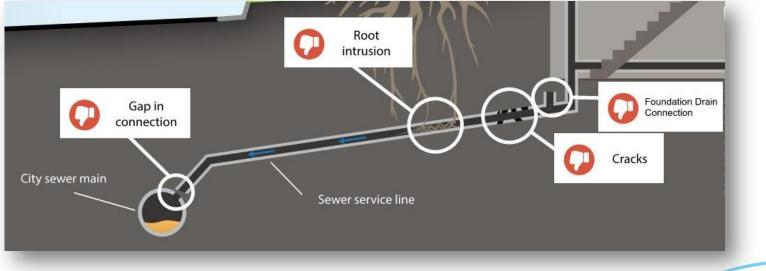
The Sump and Lateral Inspection

- Completed in under 30 minutes
- Adult must be present
- Inspection includes a sump pump inspection.
- Lateral inspection
 - Camera down service lateral
 - Pipe Material, Size, and Condition

- Footing Drain Connection (non compliant)
 - Should not be connected to sanitary sewer
- Need access to lateral, i.e. cleanout.
- Notice of Violation and instructional diagrams given if needed

whks

May Need a follow up Inspection



Inspection Type?

- All buildings at minimum will receive a sump inspection.
- Buildings built before 2000 will also receive a lateral inspection.
- No Lateral inspections if building was part of recent Construction Projects



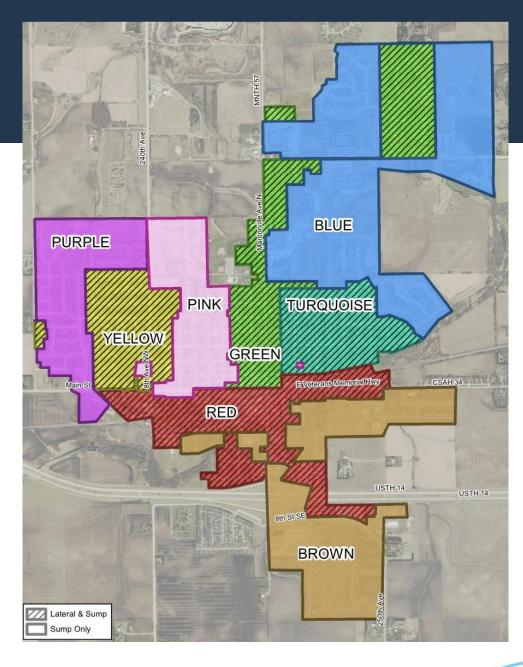
Inspection Type







Interactive map available at KassonSump.com





Installation Examples: Sump Pumps

-Rigid Pipe to Outside COMPLIANT

-Flex Hose to Drain NONCOMPLIANT



Installation Examples: Beaver Drains

-Beaver Drain to Floor Drain -Beaver Drain to Sump Pit NONCOMPLIANT COMPLIANT



Installation Examples: Beaver Drain / Tile



whks

Installation Examples: Footing Drain Connection





Inspection Form

Inspector Plumbing License Number Page 1 of 2	P 11. Other comments (exterior drains, uncapped cleanouts, inactive sump pit, suspect foundation drain etc
City of Kasson Sump Pump and Lateral Inspection Report A. Initial Inspection	
1. Owner and Address:	
a. Owner Name(s): b. Address:	12. Photos taken of Interior Sumps and Collection System, and Building Exterior?
c. Occupants Name (If different): d. Owner Address (s): (If different) Deter set with inserties in the set of the set o	13. Lateral Inspection Video Submitted on USB-drive (required for lateral inspection)? ☐Yes ☐N Video is required to show the point of insertion into the sanitary sewer to 20-feet past the repa
Date of Initial Inspection:	reinspection) or foundation (initial inspection). Address only needs to be displayed at the beginning of the video. Footage needs to be displayed on the screen at all times. Failure to
Note residential, apt., commercial, industrial:	comply with these requirements or provide a clear video for City review will void the inspection File name
 Does building have: a. <u>Yes</u> No Exterior grading sloping towards the building? 	 If 6b, 7b, 8b, 8c, 8d or 9b was checked, a Violation Notice was given to the Occupant or Owne directing them to correct the violation by (date):
b.	PASS FAIL City Follow-Up
f. Yes No Lateral Inspection Conducted?	
 6. If building has a roof drain that goes into the ground, which of the following apply? a. It is properly constructed to discharge to open air or storm system. b. It is improperly constructed to discharge into the sanitary sewer system. c. Discharge location not determined. 	
 If there is a seepage collection (beaver) system, which of the following apply? a. It is properly constructed to discharge into a sump pit b. It is improperly constructed to discharge into the sanitary sewer system. c. Discharge location not determined. 	
 8. If there is a sump pit, which of the following apply? a. Pump is properly plumbed to discharge outside the basement through rigid piping. b. Pump is improperly plumbed to discharge into the sanitary sewer system. c. Pump has the capability of discharging into the sanitary sewer system (x. flex hose). d. There is a pit with no pump. Plumbing is checked as (a) (b) or (c) if present. 	DIAGRAM: roof drains into ground, exterior drains, improper grading, sump pits and pumps, sump pump discharges, beaver systems, sanitary grinder pumps, footing drain connections, etc
e. Discharge location not determined.	B. Subsequent Inspection
 If lateral inspection is conducted, which of the following apply? a. No Suspect Foundation Drain Found 	1. Date of subsequent inspection:
 b. Suspect Foundation Drain Found c. Suspect Foundation Drain not determined. (Note Why in Comments) 	2. Inspection conducted by
10. If lateral inspection is conducted, fill in information below.	 Does the building now comply with the applicable Ordinance for the City of Kasson? Yes No
a. General Information i. Pipe Diameter (Inches)	
ii. Pipe Material (VCP, PVC, DIP, RCP, CMP, CIP, Obg, other)	I hereby verify that the City Representative has inspected the above-described sump has inspected the above-described sum
iii. CCTV Start Location (i.e. Sewer main, Toilet, Sewer stack, etc) iv. CCTV Start Distance from Foundation Wall	pump, lateral (if applicable) and the pump lateral (if applicable) and th
(i.e. Along the alignment of the pipe, how far is the foundation from point of insertion? ft)	information set forth above is true and correct to the best of my knowledge. Information set forth above is true and correct to the best of my knowledge.
 b. Observations (Note footage (ft) of each instance) i. Roots 	
i. Notsii. Mineral/Unknown Deposits	Occupant/Owner City Representative
iii. Chipped/Cracked Pipes	Licensed Plumbers: sign with license #.
iv. Offset Jointsv. Sags/Deflections	Date Date

Approximate Inspection Timeline

Item	Date
Public Information Meeting	Sept 30 th & Oct. 1 st , 2020
Sump Pump Inspections Only	
Blue Sector	October 2020
Pink Sector	Mid October 2020
Purple Sector	November 2020
Brown Sector	Winter 2020-21
Sump Pump and Lateral Inspections Only Inspection	Spring 2021 to Fall 2021
Red, Yellow, Green & Turquoise Sectors	
All Inspections Completed	Spring 2022

WNK

Next Steps

- 1. Read Information on Website
- 2. Wait for scheduling letter to arrive.
 - (90 days to schedule)
- 3. Then contact us by phone or login to website to schedule the appointment.
- 4. Correct Noncompliant Connections (if applicable)
 - 90 days for Sump Pump
 - 365 days for Footing Drain



Contact and Project Information

- Contact/ Project information
 - Scheduling Website: KassonSump.com
 - Call toll- free: (855) 440-4005
 - Bryan Kaemingk, P.E. 507-288-3923



Questions?

